SEPTEMBER 2011

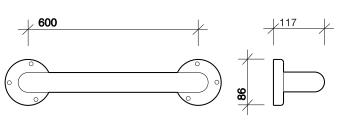
SPECIAL NEEDS 12:1:20



doc.m support items

to specify/order:

Please use the six character reference shown below and enter the two digit colour reference at the end to complete the part number



Grab rail

grab rail 600mm long

SR5902..

applications

All situations. Exposed fittings.

material

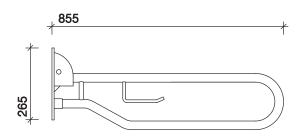
Powder coated steel.

colours

White WH (White RAL 9003) Blue BE (Blue RAL 5011)

fixings

Secure rail to wall using suitable fixings for wall structure.



Hinged support rail with toilet roll holder

hinged support rail with t/roll holder

SR5810..

applications

For use in disabled toilet facilities. Exposed fittings.

material

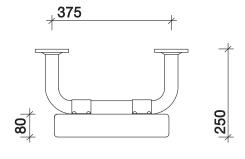
Powder coated steel.

colours

White WH (White RAL 9003) Blue BE (Blue RAL 5011)

fixings

Secure rail to wall using suitable fixings for wall structure.



Back support with cushion

back support with cushion

SR4912..

applications

For use in disabled toilet facilities. Exposed fittings.

material

Powder coated steel.

colours

White WH (White RAL 9003) Blue BE (Blue RAL 5011)

fixings

Secure rail to wall using suitable fixings for wall structure.

All measurements shown are in millimetres. Drawing sizes are not to scale.

Lawton Road, Alsager, Stoke-on-Trent ST7 2DF, UK
Tel: +44(0) 1270 879777 Fax: +44(0) 1270 873864

www.twyfordbathrooms.com UK Technical Helpline Tel: 0870 840 0437 Fax: 0870 840 0438

